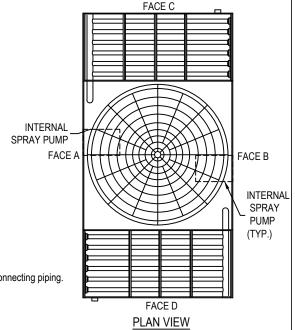
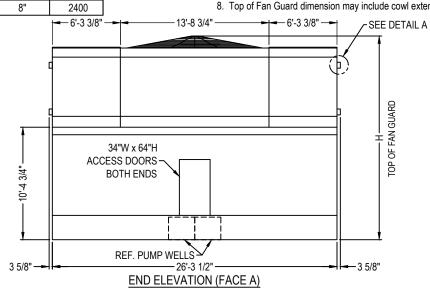
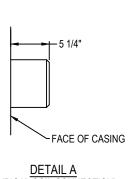
2016© Baltimore	2016@ Baltimore Aircoil Company. All Rights Reserved.											
Model Number	Operating Weight	Shipping Weight			F		J					
		Total	Lower Section	Plenum Section	Coil Section (See Note 7)	4" Conn.	6" Conn	8" Conn	4" Conn.	6" Conn	8" Conn	Н
FXV3-1426-20D-xx	67700	37420	13180	6360	8940	3'-6 1/2"	3'-6 1/2"	3'-8 3/4"	16'-8 1/4"	16'-7 1/4"	16'-6 3/8"	19'-10"
FXV3-1426-24D-xx	71060	39640	13180	6360	10050	4'-3 3/4"	4'-3 3/4"	4'-6"	16'-8 1/4"	16'-7 1/4"	16'-6 3/8"	19'-10"
FXV3-1426-24T-xx	71085	39650	13180	6360	10055	N/A	3'-10 3/8"	3'-10 3/8"	N/A	16'-7 1/4"	16'-7 1/4"	19'-10"
FXV3-1426-24Q-xx	71610	39890	13180	6360	10175	N/A	4'-1 7/8"	3'-11 7/8"	N/A	16'-7 3/8"	16'-7 3/8"	19'-10"
FXV3-1426-28D-xx	75020	42530	13180	6470	11440	6'-1 3/8"	6'-1 3/8"	6'-1 3/8"	18'-2 1/2"	18'-2 1/2"	18'-2 1/2"	21'-6 1/4"
FXV3-1426-30T-xx	78040	44520	13180	6470	12435	N/A	6'-1 3/8"	5'-11 3/8"	N/A	18'-2 1/2"	18'-1 1/2"	21'-6 1/4"
FXV3-1426-32D-xx	78315	44710	13180	6470	12530	6'-1 3/8"	6'-1 3/8"	6'-1 3/8"	18'-2 1/2"	18'-2 1/2"	18'-2 1/2"	21'-6 1/4"
FXV3-1426-32Q-xx	80065	45750	13180	6470	13050	N/A	6'-1 3/8"	6'-1 3/8"	N/A	18'-2 1/2"	18'-2 1/2"	21'-6 1/4"
FXV3-1426-36D-xx	81615	46890	13180	6470	13620	6'-1 3/8"	6'-1 3/8"	6'-1 3/8"	18'-2 1/2"	18'-2 1/2"	18'-2 1/2"	21'-6 1/4"
FXV3-1426-36T-xx	81795	47000	13180	6470	13675	N/A	6'-1 3/8"	6'-1 3/8"	N/A	18'-2 1/2"	18'-2 1/2"	21'-6 1/4"
FXV3-1426-36Q-xx	81290	46560	13180	6470	13455	N/A	6'-1 3/8"	6'-1 3/8"	N/A	18'-2 1/2"	18'-2 1/2"	21'-6 1/4"



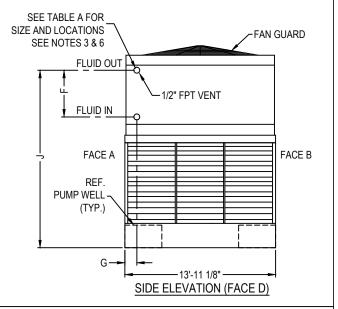
NOTES:

- 1. All dimensions are in feet and inches. Weights are in pounds.
- 2. Dimensions showing location of coil connections are approximate and should not be used for prefabrication of connecting piping.
- 3. As standard, coil connections are beveled for welding.
- 4. The area above the discharge of the fan must be unobstructed.
- 5. For weight loading and support requirements refer to the suggested steel support drawing.
- 6. Do not support piping from unit.
- 7. Unit includes two coil sections. Weight shown for one coil section.
- 8. Top of Fan Guard dimension may include cowl extension which may not be shown on print.









O	ΚĽ	EK	N	U:

TABLE A

Connection

Size

4"

6"

Maximum

GPM

(Per Cell)

800

1600

DATE:



Series FXV Unit Print Single Side Connection

DRAWING NUMBER: FXV-1426-xxx-xx-UP